



## A combined score level fusion approach for multi model biometric system using left and right palm print



B. Baron Sam\*, M. Saravanan

School of Computing, Sathyabama University, Chennai, India

### ARTICLE INFO

#### Article history:

Received 1 August 2017

Received in revised form

2 December 2017

Accepted 10 December 2017

#### Keywords:

Biometrics

Palm print

Matching score

### ABSTRACT

Biometrics is the art of setting up the character of an individual in view of the physical, concoction or behavioral properties of the individual. Palm Print recognizable proof is an imperative individual ID innovation and it has pulled in much consideration. The palm print contains standard bends and wrinkles as well as rich surface and miniscule focuses, so the palm print ID can accomplish a high exactness. We propose a novel structure of joining the left with right palm print at the coordinating (matching) score level. In the system, three sorts of coordinating (matching) scores, which are separately acquired by the left palm print coordinating, right palm print coordinating and crossing coordinating between the left query and right training palm print, are fused to make the final decision. The structure not only combines the left and right palm print images for identification, additionally appropriately abuses the comparability between the left and right palm print of a similar subject. The proposed strategy accurately takes the method for the left and right palm print pictures into record, and plans estimation to survey the relation between them. In additament, by using this nearness, the proposed weighted cumulation scheme uses a system to facilitate the three sorts of scores incited from the left and right palm print pictures.

© 2017 The Authors. Published by IASE. This is an open access article under the CC BY-NC-ND license (<http://creativecommons.org/licenses/by-nc-nd/4.0/>).

### 1. Introduction

Biometrics might have been processed for the side of the point for upgrading those general level security on the whole overall population settings. A biometric schema portrays a course of action of frameworks to research certain individual's biometric elements and stores what is more subsequently using the individuals cases will remember alternately.

Biometrics need has been a climbing field of study. There are many fields such as iris retinal filtering, face acknowledgment, fingerprints, or voices. It really helps that unapproved customers are not primed and will indicate a comparative uncommon physical properties to have a certain confirmation, enduring nature will be guaranteed. This may be incredibly progressed over the exhibit strategies for using passwords, tokens or distinct recognizing verification number (PINs) meanwhile provides for a Monetarily smart convenience strategy for Hosting nothing to pass on alternately

recall. In spite of the fact that there are various recognizing qualities utilized for individual ID, this examination will concentrate on utilizing palm prints to all the more accurately and productively distinguish distinctive work force through arrangement requiring little to no effort.

Every trait has its own merits and limitations. Voice is very less accurate, keystroke needs a long observation time, face is affected due to pose, illumination and aging factors, iris sensor is very expensive, hand geometry varies as children grow, wearing of rings and rapid growth of pregnant ladies in a short time, DNA is not user-friendly, fingerprint is unclear for elderly persons and manual labors and even missing, gait is influenced by medical conditions, clothing, surface and footwear, Signature is easy to forge, palm print images are large in size and thus the sensor is bulkier (Jain et al., 2007).

Palm print is favored contrasted with different techniques, for example, unique finger impression or iris since it is particular, effectively caught by low determination gadgets and contains extra components, for example, essential line (Ananth et al., 2014a). With the assistance of palm geometry, a profoundly precise biometric framework can be composed. Iris information gadgets need aid exorbitant and the method will be interfering Likewise people might fear of opposing outcomes to

\* Corresponding Author.

Email Address: [baronsam1988@gmail.com](mailto:baronsam1988@gmail.com) (B. B. Sam)

<https://doi.org/10.21833/ijaas.2018.02.017>

2313-626X/© 2017 The Authors. Published by IASE.

This is an open access article under the CC BY-NC-ND license

(<http://creativecommons.org/licenses/by-nc-nd/4.0/>)

their eyes. Exceptional Stamp recognizing verification obliges helter skelter determination getting gadgets What's more might not make sensible for constantly on similarly as exactly may make finger insufflate.

### 1.1. Need for palm print technology

Palm print portraits need aid got by securing module Furthermore need aid sustained under affirmation module for acceptance. (i) Compared with face acknowledgment palm print is not really influenced by age and frill (ii) Compared with unique finger impression acknowledgment palm print pictures contain more data and needs just low determination picture catching gadgets which decreases the cost of the framework. (iii) Compared with iris acknowledgment the palm print pictures can be caught without nosiness as individuals may dread of antagonistic consequences for their eyes and financially savvy.

To rout those restriction of the unimodal biometric methodology and will upgrade those execution of the biometric framework, multimodal biometric methodologies need aid made Eventually Tom's perusing using Different biometrics or using various models of the same biometric characteristic Fig. 1 shows the different types of multimodal biometrics, which might be consolidated at four levels: picture (sensor) level, incorporate level, facilitating score level Also decision level.

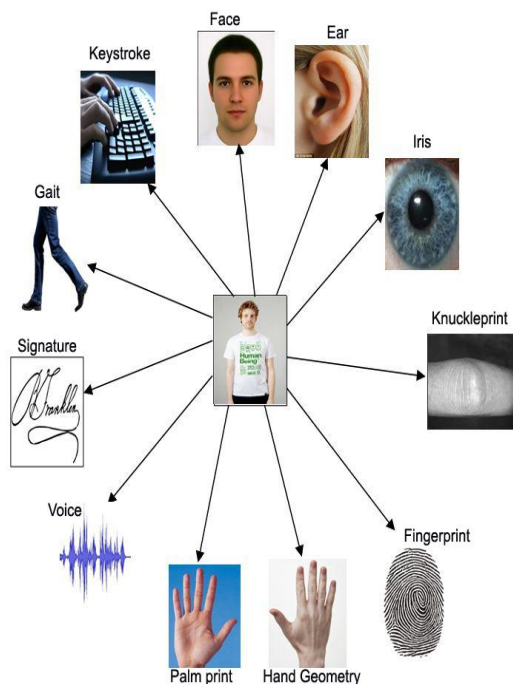


Fig. 1: Different types of traits

### 1.2. Multibiometrics

Multimodal biometric frameworks utilize numerous sensors or biometrics to conquer the constraints of unimodal biometric frameworks. For example iris acknowledgment frameworks can be traded off by maturing rides and finger filtering

frameworks by exhausted or cut fingerprints (Dai and Zhou, 2011). While unimodal biometric frameworks are constrained by the uprightness of their identifier, it is impossible that few unimodal frameworks will experience the ill effects of indistinguishable confinements. Multimodal biometric frameworks can acquire sets of data from a similar marker (i.e., numerous pictures of an iris, or sweeps of a similar finger) or data from various biometrics (requiring unique mark outputs and, utilizing voice acknowledgment, a talked pass-code).

### 2. Literature survey

Zhang et al. (2003) had "proposed Online Palm print Identification and the proposed conspire takes online palm prints, and uses low determination pictures". A standardized hamming separation is utilized for coordinating.

The palm print contains guideline bends and wrinkles as well as rich surface and miniscule focuses, so the palm print ID can accomplish a high precision due to accessible rich data in palm print. Different palm print distinguishing proof techniques, for example, coding based strategies (Kong and Zhang, 2004) and guideline bend techniques (Huang et al., 2008) have been proposed in past decades. Notwithstanding these techniques, "subspace-based strategies" (Du et al., 2011) can likewise perform well for palm print recognizable proof. For instance, Eigen palm and Fisher palm (Ribaric and Fratric, 2005) are two understood subspace based palm print recognizable proof techniques. As of late, 2D appearance based techniques, for example, 2D Linear Discriminant Analysis (2DLDA) (Du et al., 2011) have likewise been utilized for palm print acknowledgment. Assist, the Representation Based Classification (RBC) technique additionally demonstrates great execution in palm print recognizable proof. Also, the "Scale Invariant Feature Transform (SIFT)" (Wu et al., 2014), which changes picture information into scale-invariant directions, are effectively presented for the contactless palm print recognizable proof. No single biometric strategy can meet all prerequisites in conditions. Ananth et al. (2014b) proposed a strategy in which the minimization is per-shaped in a consecutive way by the combination move calculation that uses the QPBO min-cut calculation. Multi-shape GCs are ended up being more advantageous than single-shape GCs. Thus, the division strategies are approved by computing factual measures. The false positive (FP) is lessened and affectability and specificity enhanced by various MTANN. Palanikumar et al. (2015) proposed a two way classification strategy for classifying the images. In this paper, they used K-means algorithm and SVM algorithm. Jain and Rose (2004) proposed multibiometric systems which describes about the limitations imposed by unimodal systems can be solves by using multimodal systems. Xu et al. (2015) proposed "the paper Combining Left and Right Palm print Images for More Accurate Personal Identification". The proposed system

demonstrates that the “left and right palm print pictures” of a similar subject are to some degree comparable. The proposed technique precisely considers the way of the “left and right palm print pictures”, and plans a calculation to assess the likeness between them. Also, by utilizing this comparability, the proposed weighted combination conspire utilizes a strategy to coordinate the three sorts of scores produced from the “left and right palm print pictures”.

In Matching Score Level Fusion, an ultimate choice making depends on three sorts of data: the left palm print, the right palm print and the relationship between the left and right palm print. As we probably are aware, combination in multimodal biometric frameworks can be performed at four levels. In the picture (sensor) level combination, diverse sensors are typically required to catch the picture of the same biometric. Combination at choice level is excessively unbending since just theoretical character marks chose by various matchers are accessible, which contain exceptionally constrained data about the information to be intertwined. Combination at highlight level includes the utilization of the list of capabilities by connecting a few element vectors to frame a substantial 1D vector.

### 3. Materials and methods

The architecture of proposed system is given in the Fig. 2. This system has the following phases, namely: preprocessing, principal line extraction and matching score.

#### 3.1. Preprocessing

If the input images are color images means we are convert to gray scale from that color images. In the supplement of a binary image, zeros get to be distinctly ones get to be distinctly zeros; highly contrasting is switched. In the yield picture, dull ranges get to be distinctly lighter and light zones get to be distinctly darker. A strategy to upgrade the difference of computerized picture utilizing an adjusted histogram evening out procedure was proposed. Among every one of the systems identified with face discovery, Viola and Jones locator was chosen, since face identification execution is high in frontal and couple of sidelong face positions.

#### 3.2. Principal line extraction

The principal line based strategies have been broadly utilized as a part of palm print recognizable proof. Beat cap sifting figures the opening of the picture and afterward subtracts the outcome from the first picture. The “yield picture BW replaces all pixels in the info picture with luminance more noteworthy than level with the esteem 1 (white) and replaces every single other pixel with the esteem 0 (dark) then channel is utilized to expel the clamor”. At last we get a key line pictures. The chief line based

technique can give stable execution to palm print check.

#### 3.3. Matching score

For finding matching score, we are using the following formula:

$$S(A, B) = \text{sum}(\text{sum}(A(i, j) \text{ and } B(i, j)) / NA$$

where, “A and B are two palm print principal lines images”, “and” represents the logical “AND” operation, “NA is the number of pixel points of A”, and “B<sup>-</sup>(i, j) represents a neighbor area of B(i, j)”.

For example, “B<sup>-</sup>(i, j) can be defined as a set of five pixel points,

$$B(i-1, j), B(i+1, j), B(i, j), B(i, j-1), \text{ and } B(i, j+1)”.$$

The value of “A(i, j) and B<sup>-</sup>(i, j) will be 1 if A(i, j) and at least one of B<sup>-</sup>(i, j) are simultaneously principal lines points, otherwise, the value of A(i, j) and B<sup>-</sup>(i, j) is 0”. “S(A, B) is between 0 and 1, and the larger the matching score is, the more similar A and B”. In this way, the inquiry palm print can be arranged into the class that delivers the most extreme coordinating score and afterward acknowledgment process is performed.

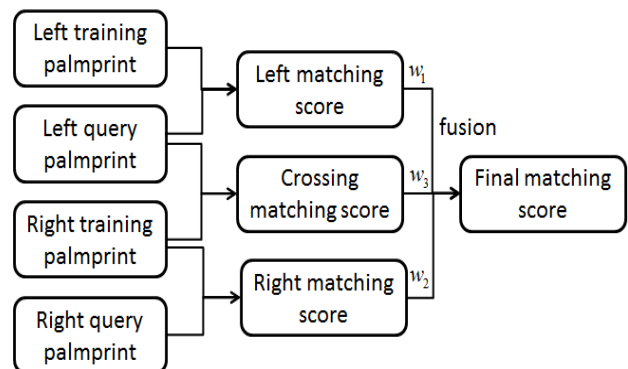


Fig. 2: Proposed system architecture

#### 3.4. Algorithms used

##### Viola-jones algorithm

A generally utilized technique for real-time object detection. Training is moderate, however detection is quick. The Viola-Jones calculation utilizes Haar-like elements, that is, a scalar item between the picture and some Haar-like layouts. All the more absolutely, let I and P signify a picture and an example, both of a similar “size N × N”. The component connected with example P of picture I is characterized by:

$$\sum_{1 \leq i \leq N} \sum_{1 \leq j \leq N} I(i, j) 1_{P(i, j) \text{ is white}} - \sum_{1 \leq i \leq N} \sum_{1 \leq j \leq N} I(i, j) 1_{P(i, j) \text{ is black}}$$

### Top hat filter

The "top hat filter is a morphological channel which can be utilized for gauge evacuation". To begin with we have to characterize two morphological operations: the disintegration and the enlargement.

Naturally, the disintegration is acquired by moving the organizing component (in German: "Strukturelement") inside the zone under the flag and denoting the range secured by the reference point. The enlargement is characterized comparatively. "This time we move the reference point inside the territory under the flag and stamp the range secured by the organizing component". In German this is called "Dilatation", yet "Enlargement" likewise is by all accounts being used.

The numerical definition can be given in exceptionally broad terms; however for our situation, for the top cap channel, we will just consider a "level" organizing components. Along these lines the organizing component "B is a symmetric interim around zero, and zero is the reference point". Hence the definitions are as straightforward as:

Dilation,

$$(f \oplus B)(X) := \max\{f(X - X') | X' \in B\}$$

Erosion,

$$(f \ominus B)(X) := \min\{f(X + X') | X' \in B\}$$

## 4. Experimental results

Figs. 3 and 4 show the variation of image in score level and compare the light right palm prints and do the verification.

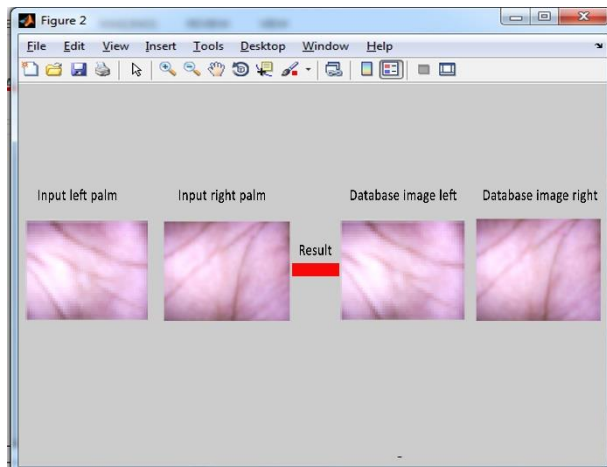


Fig. 3: Variations of image

## 5. Conclusion

This review exhibits that the left and right palm print photos of a related subject are to some degree commensurable. The use of this possibly commensurability for the execution change of palm print recognizing verification has been explored in this paper. The proposed strategy accurately takes the method for the left and right palm print pictures into record, and plans estimation to survey the

relation between them. In addition, by using this nearness, the proposed weighted cumulation scheme uses a system to facilitate the three sorts of scores incited from the left and right palm print pictures.

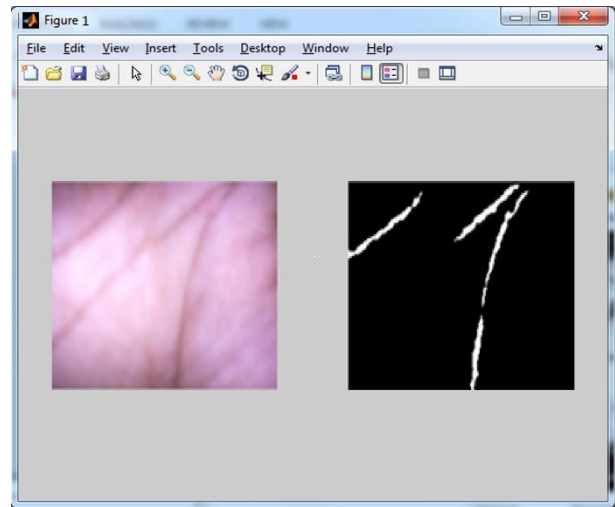


Fig. 4: After applied algorithm

Broad analyses demonstrate that the proposed system can incorporate most ordinary palm print ID techniques for performing recognizable proof and can accomplish higher exactness than customary strategies.

## References

- Ananth C, Gayathri G, Barvin MM, Parsana NJ, and Banu MP (2014b). Image Segmentation by Multi-shape GC-OAAM. American Journal of Sustainable Cities and Society (AJSCS), 1(3): 274-280.
- Ananth C, Gayathri G, Sankari IU, Vidhya A, and Karthiga P (2014a). Automatic image segmentation method based on ALG. International Journal of Innovative Research in Computer and Communication Engineering (IJIRCC), 2(4): 3716-3721.
- Dai J and Zhou J (2011). Multifeature-based high-resolution palmprint recognition. IEEE Transactions on Pattern Analysis and Machine Intelligence, 33(5): 945-957.
- Du F, Yu P, Li H, and Zhu L (2011). Palmprint recognition using Gabor feature-based bidirectional 2DLDA. Computer Science for Environmental Engineering and Ecolinformatics, Springer, Berlin, Heidelberg: 230-235. [https://doi.org/10.1007/978-3-642-22691-5\\_40](https://doi.org/10.1007/978-3-642-22691-5_40)
- Huang DS, Jia W, and Zhang D (2008). Palmprint verification based on principal lines. Pattern Recognition, 41(4): 1316-1328.
- Jain AK and Ross A (2004). Multibiometric systems. Communications of the ACM, 47(1): 34-40.
- Jain AK, Flynn P, and Ross AA (2007). Handbook of biometrics. Springer Science and Business Media, Berlin, Germany.
- Kong AK and Zhang D (2004). Competitive coding scheme for palmprint verification. In the 17th International Conference on Pattern Recognition, IEEE, Cambridge, UK, 1: 520-523. <https://doi.org/10.1109/ICPR.2004.1334184>
- Palanikumar P, Shirly SG, and Balakrishnan S (2015). An effective two way classification of breast cancer images. International Journal of Applied Engineering Research, 10(21): 42472-42475.
- Ribaric S and Fratric I (2005). A biometric identification system based on eigenpalm and eigenfinger features. IEEE

Transactions on Pattern Analysis and Machine Intelligence, 27(11): 1698-1709.

Wu X, Zhao Q, and Bu W (2014). A SIFT-based contactless palmprint verification approach using iterative RANSAC and local palmprint descriptors. Pattern Recognition, 47(10): 3314-3326.

Xu Y, Fei L, and Zhang D (2015). Combining left and right palmprint images for more accurate personal identification. IEEE Transactions on Image Processing, 24(2): 549-559.

Zhang D, Kong WK, You J, and Wong M (2003). Online palmprint identification. IEEE Transactions on Pattern Analysis and Machine Intelligence, 25(9): 1041-1050.